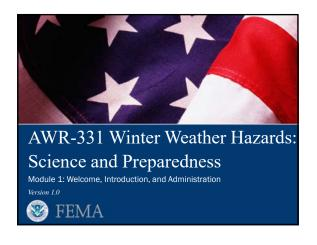



Participant Handouts *Version 1.0* 

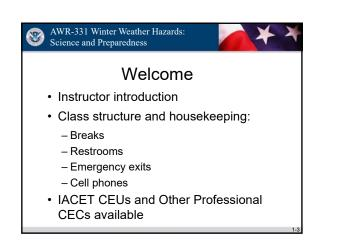


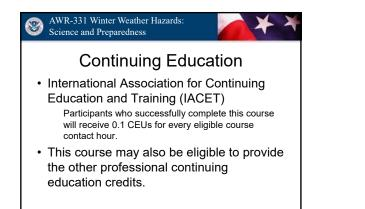



This page is intentionally left blank.




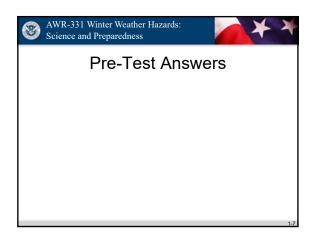


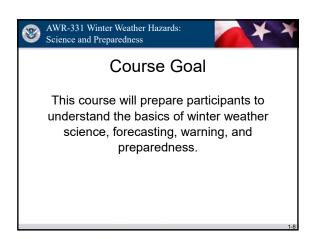


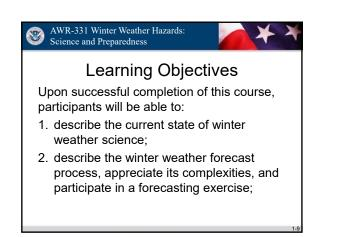














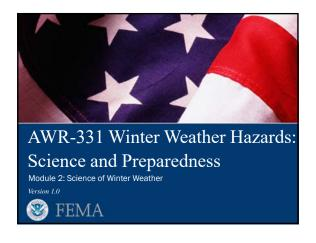
## Learning Objectives (cont.)

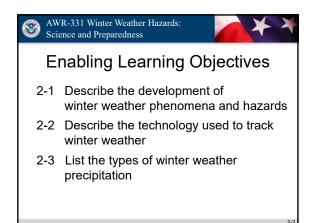
- recognize the organizations involved in forecasting winter weather, associated winter weather definitions, and strategies to prepare for winter weather impacts; and
- 4. learn how to analyze a forecast and discuss key decision points during a winter storm scenario.

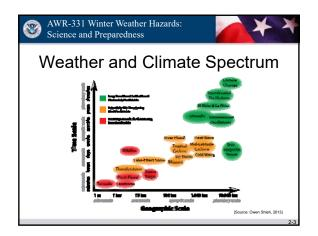
AWR-331 Winter Weather Hazards: Science and Preparedness			
Course Agenda			
Module	Title	Duration	
1	Welcome, Introduction, and Administration	50 minutes	
2	Science of Winter Weather	60 minutes	
3	Winter Weather Forecast Process	75 minutes	
4	Winter Weather Warning Process and Safety	75 minutes	
5	Winter Storm Scenario	90 minutes	
6	Evaluation and Conclusion	40 minutes	
Note: There is a 1-hour lunch after Module 4 and three 10-minute breaks: one after Module 2, one after Module 3, and another after Module 5.			

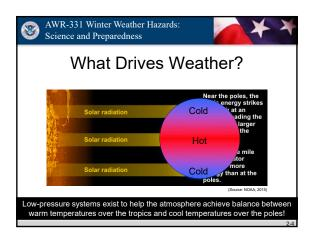


- · Described the course content
- Described course evaluation strategy




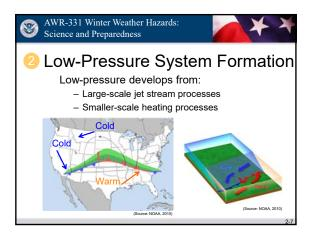





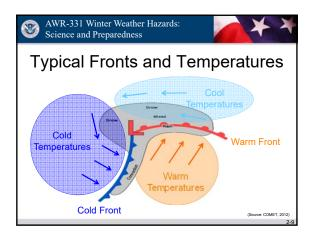


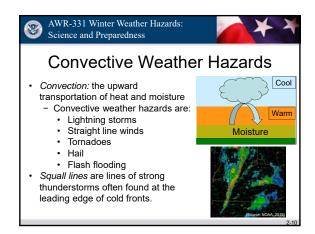


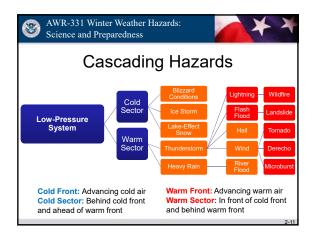






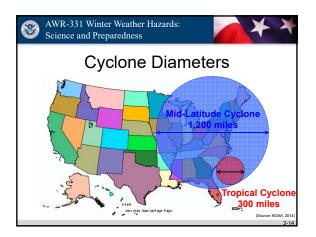




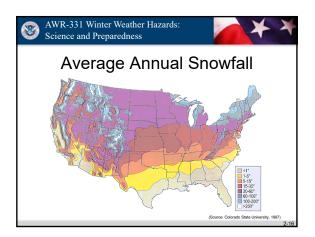











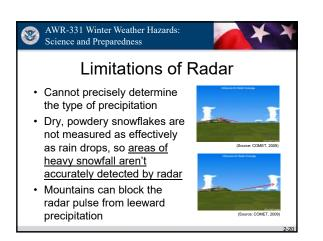


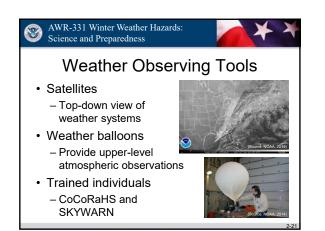


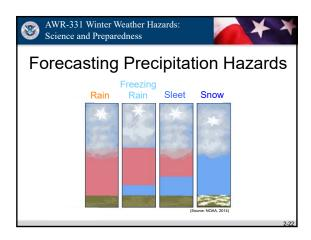


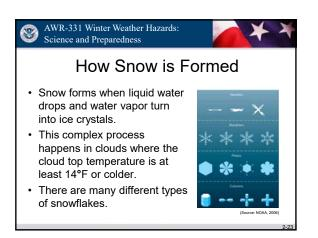





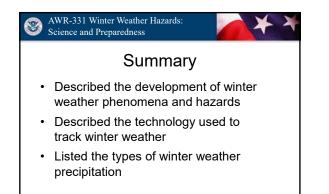








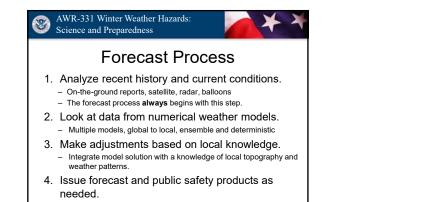








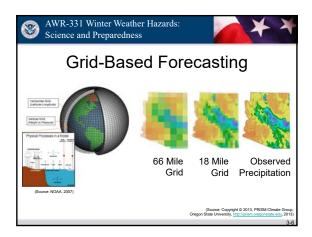
## Enabling Learning Objectives

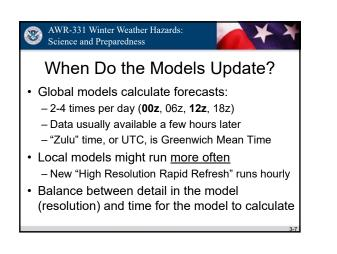
- 3-1 Describe the forecast process and cycle
- 3-2 Learn about the uncertainty associated with weather models
- 3-3 List the strengths and weaknesses of weather model forecasts of winter weather
- 3-4 Describe the basic principles of forecasting the amount and type of precipitation

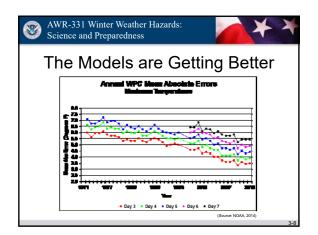


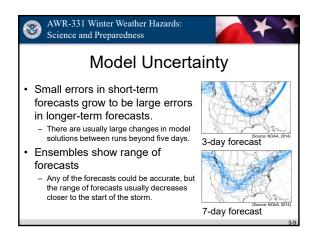


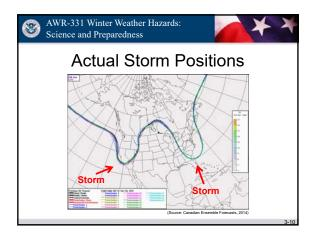


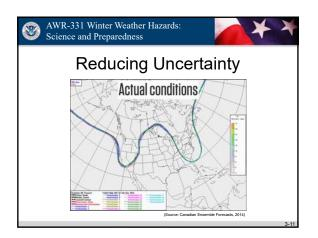


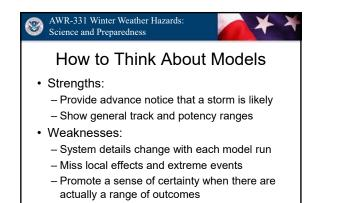





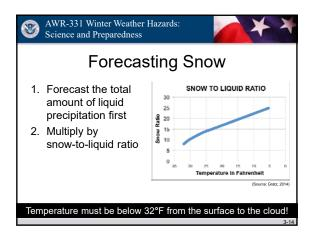


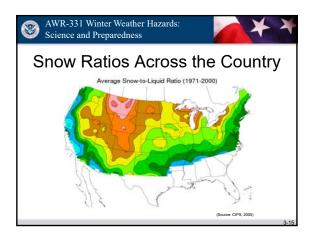


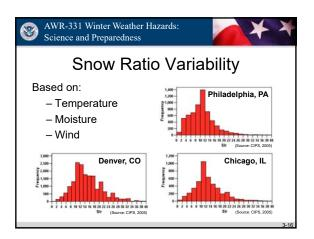







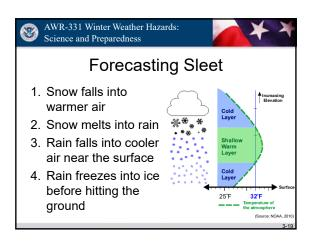


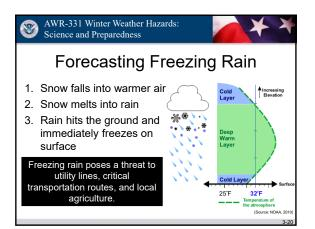


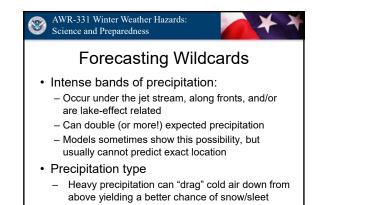


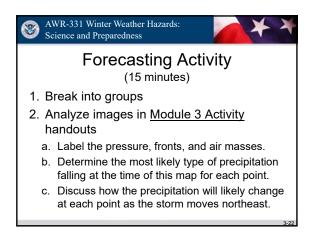


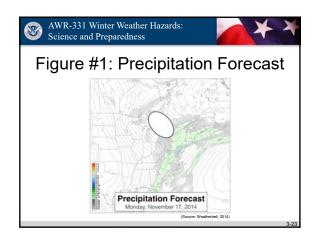
## AWR-331 Winter Weather Hazards: Science and Preparedness Lake-Effect Snow Cold air above warm, moist air above lake (convection) Longer fetch means heavier snow Can form multiple bands or a single band Most intense single bands can drop 6 inches per hour

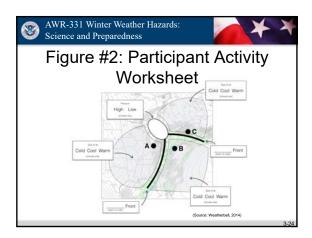


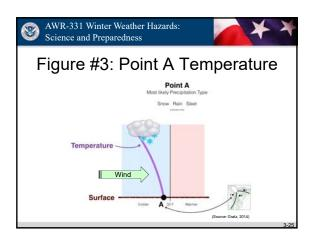


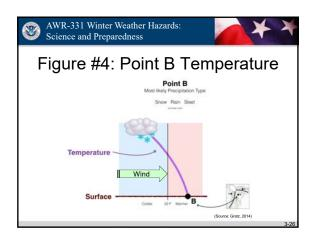















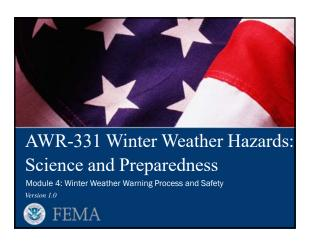









- Described the forecast process and cycle
- Learned about the uncertainty associated with weather models
- Listed the strengths and weaknesses of model forecasts of winter weather
- Described the basic principles of forecasting the amount and type of precipitation



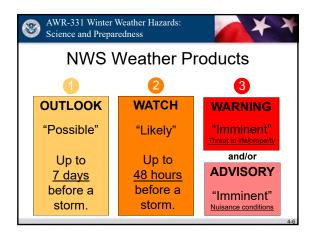


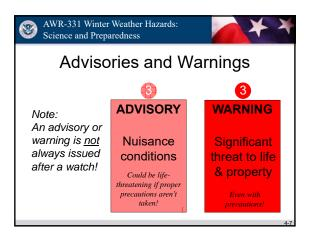
- 4-1 Describe the organizational structure of
- the National Weather Service and private sector meteorological companies
- 4-2 Define official winter weather outlooks, advisories, watches, and warnings
- 4-3 List techniques to prepare for and address the challenges and hazards created by winter weather









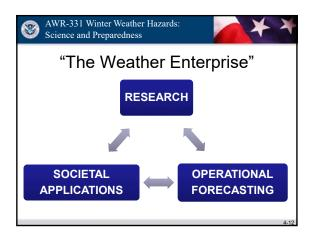


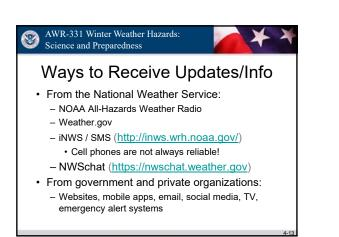
MWR-331 Winter Weather Hazards:				
Types of NWS Products				
Hazardous Weather Outlook	Issued routinely to provide information about the potential for inclement weather			
Winter Storm	Definition varies by region; can include ice, sleet, snow, blowing snow, etc.			
Frost/Freeze	Based on coordination with agricultural centers			
Wind Chill/Extreme Cold	Definition varies by region; based on what the temperature feels like (relative)			
Blizzard Conditions	<ul> <li>Wind greater than 35 mph, visibility ¼ mile or less</li> </ul>			
	4-			

WR-331 Winter Weather Hazards: Science and Preparedness			
Types of NWS Products (cont.)			
Wintry Mix	• A mixture of snow, sleet, and/or freezing rain		
Lake/Ocean – Effect Snow	<ul> <li>Definition varies by region; usually near bodies of water</li> </ul>		
Avalanche	• Definitions vary; determined by likelihood, size and distribution		
Ice Storm/Freezing Rain	Definition varies by region		
	4-9		









## Weather Monitoring Services: The National Weather Service

Duties:

#### Mission Statement:

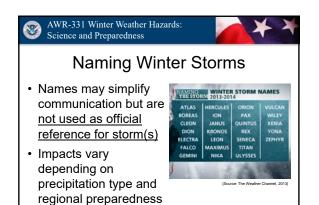
- "The National Weather Service provides weather, hydrologic, and climate forecasts and warnings for the United States, its territories, adjacent waters and ocean areas, and the protection of life and property
- and the enhancement of the national economy."
- Maintaining public safety through meteorological, hydrological, and climatological monitoring and warning
   Public outreach and
- trainingOn-site decision support for critical public safety
- operations





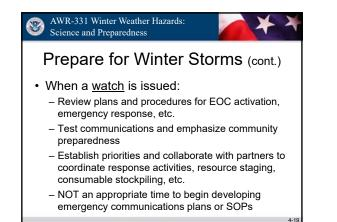
## Source of Public Safety Products

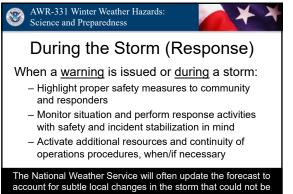
- The NWS is the only organization with the legal authority to issue official weather, water, and climate forecasts and other products for the protection of life and property.
- TV stations, private firms, websites, apps, and blogs may produce their own unofficial forecasts targeted at a particular audience, but official public safety products originate from the NWS.

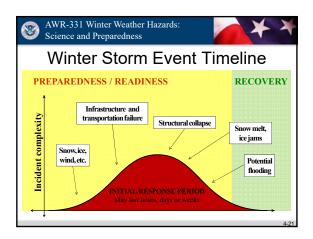


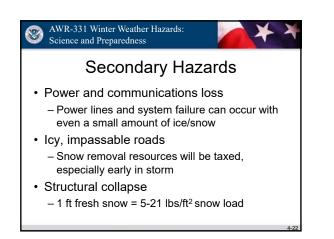


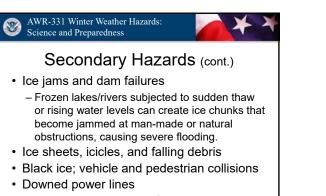
· Hazardous Weather Outlooks (HWOs) are always issued twice daily



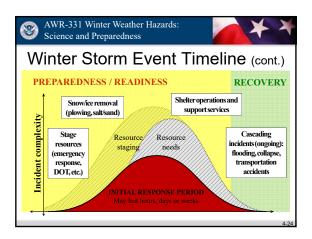


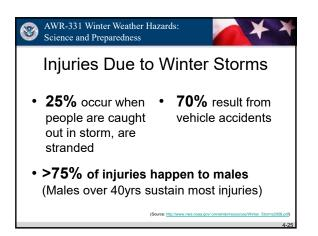


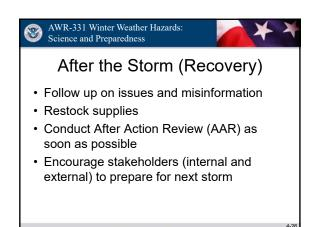




• Lightning and structural fires





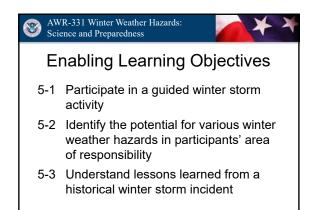


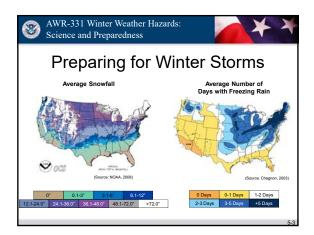


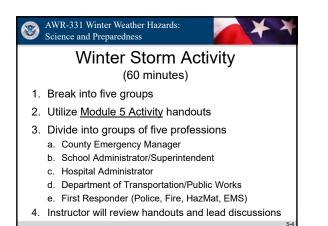
### Summary

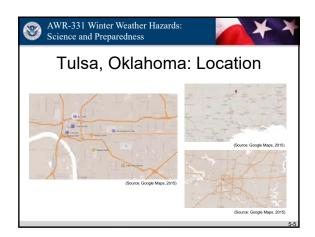
- Described the organizational structure of the National Weather Service and private sector meteorological companies
- Defined official winter weather outlooks, advisories, watches, and warnings
- Listed techniques to prepare for and address the challenges created by winter weather

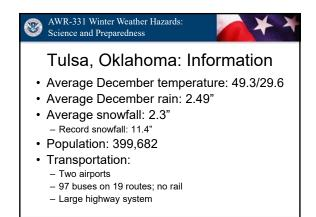


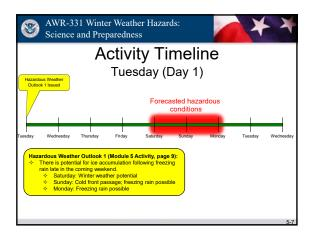


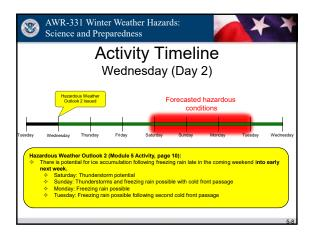






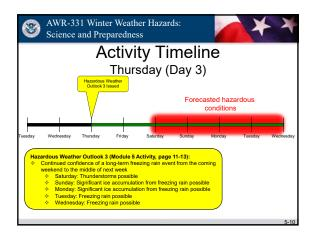






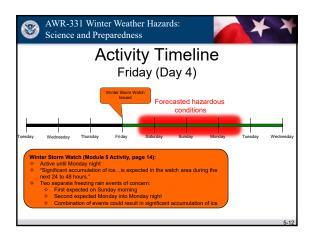
## AWR-331 Winter Weather Hazards: Science and Preparedness Class Discussion • Think about the professional role you represent. What are your primary

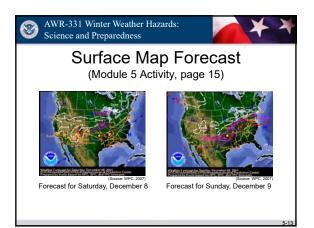
- represent. What are your primary concerns if this ice storm threatens your area of responsibility?
- Generate a short email message to disseminate to staff and stakeholders pertaining to the potential for hazardous weather.

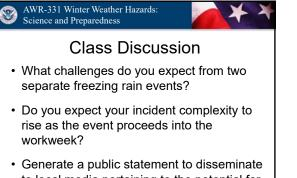






- What type of preparations should be made this morning for your profession?
- The NWS WFOs are hosting telephone and internet-based emergency management briefings today/tomorrow. What questions will you ask them?
- Based on what you have learned about official NWS winter weather products, what is the next type of public safety product that you should expect if the situation escalates?

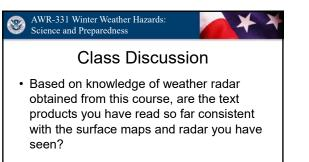







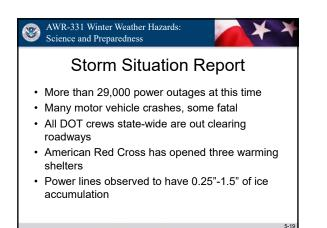





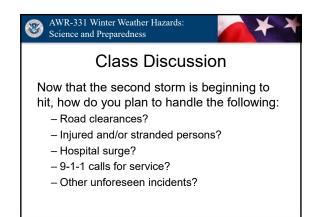


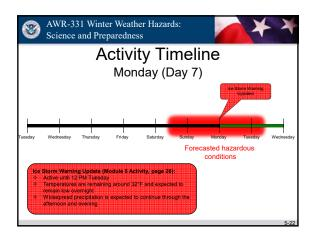
• Are there any final preparations you would like to make or activities you would like to coordinate with your partners?




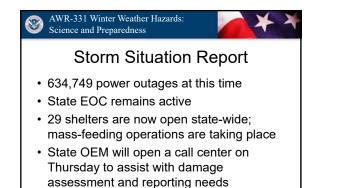


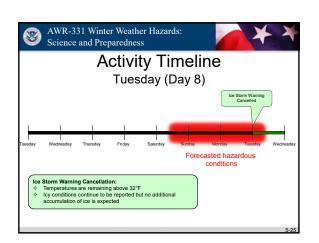


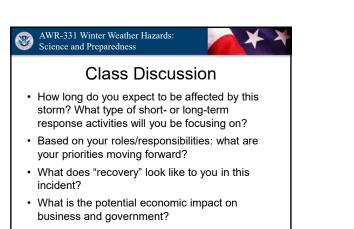





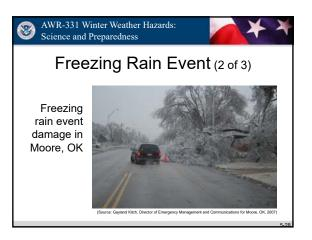




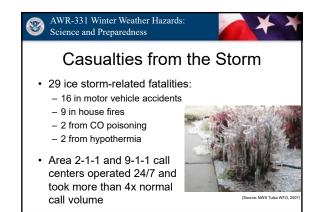


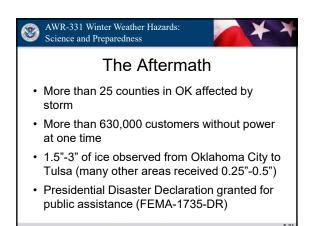












## Summary

- Participated in a guided winter storm exercise
- Identified potential for winter weather hazards in local area
- Reviewed lessons learned from ice storm event and discussed how to apply understanding to other winter weather hazards



